Custom Market Analysis Report

- "Win" More Business & Inquiries Through The Web
- Blanket The First Page Of Google & Beyond
- Track Every Phone Call, Form Fill-Out, Wishlist, Order & More Back To Where A Web Searcher First Found You Online Before Reaching Out

Company: Supreme Kitchen & Bath

URL: https://www.supremekitchenbath.com/

Date: Feb 20, 2021 Prepared by: Elsie

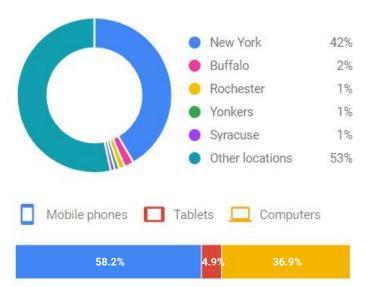
Location: New York **Reach:** 31.6M



15% OFF ALL FRESCA ITEMS. PLEASE USE COUPON CODE FRESCA15 FAUCETS BATHROOM SINKS ACCESSORIES LIGHTING From simple to the most luxurious.

Prepared For:

Distribution Of Searchers:



This many searches happen each month for your keywords on the next page:

1,800,000

This is the total cost to show up in front of every single one of

\$1,000,000 \$2.04

The average bid price per click to show up above your competition is:

This is how many ideal people are available to visit your website from ads:


500,000



The Showroom Marketing team studies & analyzes hundreds of thousands of monthly targeted web search that begin with "bath or kitchen showroom near me," product categories such as "bathroom vanities", "farmhouse sinks" or "soaking tubs", & specific brands such as Toto, California Faucets, Waterstone, & more, across hundreds of showroom URLs spanning North America, which REALLY means that we know EXACTLY what motivates web browsers to turn into buyers & sales opportunities in any market in both the B2C or B2B channels of commerce.







Search Statistics





Product Category Keyword Searches:

Kitchen Cabinets	297,524.28
Water Heater	148,838.80
Mirrors	132,597.73
Fireplace	108,772.35
Toilets	67,656.68
Heating	55,715.08
Shower	43,367.69
Bathroom Faucets	39,871.71
Thermostat	37,870.85
Bathtubs	29,837.07
Kitchen Sinks	29,217.89
Kitchen Faucets	28,292.44
Generator	25,586.15
Saunas	25,229.48

Showroom Keyword Searches:

Keyword	↓ Impressions
Bathroom Store	3,846.54
☐ Bathroom Showroom	3,457.17
Kitchen Showroom	2,486.82
Plumbing Showroom	1,678.75
☐ Bath Showroom	1,410.44
Kitchen Showroom near Me	495.56
Bathroom Showroom near Me	295.82



The Competitive Analysis below is just a sample report. Once you have live ads, Google will share exactly how many % of the time your competitors are taking your spot. We can combine this with companies you already know to show your ads when someone types in your competitors.

Brand Keyword Searches:


Keyword	↓ Impressions
Delta	205,654.55
Polaris	197,467.48
Kohler	168,907.69
Honeywell	38,446.49
Milwaukee	27,003.84
Bosch	25,793.20
Empire	18,722.88
Infinity	16,880.15
Moen	16,093.53
Ginger	11,790.39
Zenith	11,330.48
Gerber	11,223.76
Pfister	9,239.36

Competitive Analysis:

Display URL domain	↓ Impression share	Overlap rate
You	56.45%	7/ 5 5
modernbathroom.com	35.48%	41.90%
kohlerexperiencecenterlax.com	33.06%	36.19%
builderssurplus.net	29.30%	33.81%
polarishomedesign.com	27.15%	32.86%
flooranddecor.com	17.20%	20.00%
homedepot.com	12.63%	15.71%
homeadvisor.com	< 10%	7.14%
thekitchenstore.net	< 10%	6.67%
rebacksplumbing.com	< 10%	7.14%
labathroomvanities.com	< 10%	5.24%







Competitive Analysis





MCKB (mckb.com/)

No Ads found, SEO keywords below

Keyword	Volume	Rank (0	Change)	KD	CPC (B)
kitchen storage ideas 'Thttps://mckb.com/35-best-kitchen-storage-ideas	4.8k	60	11↓	95	\$0.68
manhattan center ☑ https://mckb.com/	3.3k	22	38↑	98	\$1.36
kitchen and bath **Thttps://mckb.com/**	2.5k	61	NEM	95	\$2.59
new york kitchen ☑ https://mckb.com/	1.2k	59	10↓	96	\$3.02
the kitchen nyc Thttps://mckb.com/	950	80	9↓	97	-

Exquisite Kitchen Design (exquisitekitchendesign.com/) No Ads found, SEO keywords below

Keyword		Rank (C	change)	KD	CPC (B)
holiday cabinets ☑ https://www.exquisitekitchendesign.com/	780	47	NEW	29	\$1.76
kitchen cabinets brooklyn	460	49	10个	85	\$3.79
exquisite cabinets ☑ https://www.exquisitekitchendesign.com/	360	16	1↓	79	\$5.11
exquisite kitchen design ☑ https://www.exquisitekitchendesign.com/	190	5	_	66	\$0.67
exquisite cabinetry **Intro://www.exquisitekitchendesign.com/**	155	8	1↓	47	S=1

Amazing Spaces (amazingspacesllc.com/)

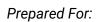
No Ads found, SEO keywords below

Keyword	Volume	Rank (C	change)	KD	CPC (B)
jason landau び https://www.amazingspacesllc.com/	6.4 _k	18	19↑	93	-
amazing spaces ☑ https://www.amazingspacesllc.com/	950	3	11	95	\$2.11
amazing space ☑ https://www.amazingspacesllc.com/	870	24	5↑	97	\$4.01
free kitchen designer ☑ https://www.amazingspacesllc.com/kitchen-desi	690	93	8↓	88	\$5.99
fairfield county interior designers L' https://www.amazingspacesllc.com/contact-ama	600	88	NEW	42	2





Competitive Analysis





KBR Design & Build (kbremodel.com/)

No Ads found, SEO keywords below

Keyword	Volume	Rank (C	Rank (Change)		CPC (B)	
kbr ☑ https://kbremodel.com/	18.3k	9	3↑	98	\$0.31	
remodeling company ☑ https://kbremodel.com/	1.6k	21	21	96	\$4.84	
kelly yu ☑ https://kbremodel.com/team/	1.3k	76	NEM	94	-	
mens bathroom ☑ https://kbremodel.com/kbr-office-mens-bathroo	1.2k	89	NEM	97	\$0.63	
regrouting **Thttps://kbremodel.com/blog/regrouting-bathroo	1 k	48	NEM	59	\$1.98	

Kuche+Cucina (kuche-cucina.com/)

No Ads found, SEO keywords below

Keyword	\$\tag{\tau}\$ Volume	Rank (C	change)	KD	CPC (B)
cucina ☑ https://www.kuche-cucina.com/	3.8k	31	9↑	95	\$0.66
200 water street ☑ http://kuche-cucina.com/portfolio/multi-unit-pro	1.5k	58	1↓	89	5
modern vanities ☑ https://www.kuche-cucina.com/	1.5k	98	NEW	94	\$2.29
modern kitchen designs ☑ https://www.kuche-cucina.com/	1.2k	96	NEM	83	\$2.06
kuche ☑ https://www.kuche-cucina.com/products/	1.2k	27	13↓	97	\$0.70

IRP Designs (irpkitchensny.com/)

No Ads found, SEO keywords below

Keyword	Volume	Rank (C	hange)	KD	CPC (B)
irp ☑ https://www.irpkitchensny.com/	5.4k	57	41	98	\$1.47
custom interior doors ☑ https://www.irpkitchensny.com/interior-doors	3.5k	59	11	46	\$1.84
closet furniture ☑ https://www.irpkitchensny.com/closets-kabina-cl	2.4k	61	5↑	95	\$0.42
modern interior doors Thttps://www.irpkitchensny.com/interior-doors-fa	2.4k	36	21	72	\$1.54
evo apartments Thttps://www.irpkitchensny.com/bathrooms-my	1.9k	78	NEW	81	9





Earn More & Do Less...





We've Worked With Hundreds Of Gold Standard Showrooms™ Since 2013

H20 Supply has experienced world-class results from their internet marketing initiatives in ways they have never seen before working with our company. H2O averages one call per day from Google Ads, uses FB and email marketing advertising to grow their footprint in the design community, and leverages email marketing to acquire accounts from top builders in the Dallas Fort Worth area that they have never been able to reach in the past.

Over the last six years, Monique's has been awarded three national Showroom of the Year awards. increased revenue 26% year over year, and has line-item ledger detailing exactly where each inquiry came from, which inquiries lead to quotes, and how many inquiries become customers.

"Blanketing the first page of Google and tracking the most important metrics is the top priority you have as a showroom today...this team knows exactly the best way to accomplish that, and beyond!"

After two years of back and forth, the ProSource Supply team finally made the best investment for their business. With the new homepage design to enhance the results of the primarily product-focused website (which is powered by SpecBooks™), and after our team course-corrected their Google Ads and added form and call tracking to their website, their five locations in the Carolinas are benefitting tremendously. Up and away, the ProSource Supply team is headed.



Owner H20 Supply

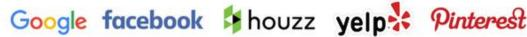


President Monique's Bath Showroom



Director of Showroom Sales ProSource Supply

The ShowroomMarketing.Com Method™ Works Flawlessly With These Websites & Software Platforms





























Take The Gold Standard Showroom™ Test To Start Turning Online Insights Into More Income




- Learn to see opportunities for your showroom that are there for the taking but hidden in the shadows
- Identify possibilities and opportunities you never realized
- Make being a Gold Standard Showroom[™] your new normal Ready To Expand Your Business Development, Results & Return On Investment?

Visit ShowroomMarketing.com To Learn More Or Call Us At (781) 780-2110









Sales Optimization Scorecard

Make sure your business development "engine" is operating & reporting in a world-class way.



Do you know the top 3 brands that people are interested in on your website?



Do you know the top 3 product categories viewed on your website?



What do you believe is a "long time" for a visitor to be on your website?



Approx. how many phone calls per month do you believe you get from the internet?



Approx. what percentage of calls that come into your business do you believe are missed?



Have you ever tracked phone calls from your company's Google My Business page(s)?



Do you know which page on your website gets the most form fill outs?



Do you get a heat map report each month that shows you what parts of your website people like vs. not like?



Do your website visitors get "retargeted" to after leaving your site?



Compared to your top 3 competitors, is your company's performance on the web better, even or worse?



Do you know how many percent of the market you currently show up to versus your competitors?



Do you have a sales meeting at least once a week where your team shares their wins/challenges & are held accountable to filling in notes on a CRM software/sheet?

Most importantly...

Do you have a reporting system that allows data-driven & disciplined decisions to be made so that your company's return on investment, referrals & reviews increase each month?

Marketing Optimization Scorecard

Make sure your website has all the elements that are considered "gold standard" in 2021.



Does your website display optimally on all screens? (Smartphones, tablets, laptops & desktops)



Do you show logos of industry associations that you are a part of to lend credibility to your company?



Do you have testimonials with faces to showcase your customer service & prove that what you're saying is true?



Do you have heatmapping software installed to reveal what causes visitors to stay on or leave your website?



Do you have an About Us page that shares your history or tells a story that people will emotionally connect with?



Do you show your phone number, hours and address(es) at the top of your site & make them sticky upon scrolling?



Do you have a live chat bot & a contact form that redirects to a thank you page after someone hits submit?



Do you have call/conversion tracking set up to know where every phone call, form fill-out, wishlist & order came from?



Do you have a Community Service page that showcases the charitable giving your company partakes in?



Do you have a homepage video to warm up your website experience & increase the chances of someone buying?



Do you have social media widgets that sync your latest posts & project photos from Houzz, Facebook, Instagram, etc?



Do you have a product catalog, wishlist feature, eCommerce functionality and/or a quote/proposal maker that all integrate with each other to automate your sales process?

Most importantly...

Do you have a reporting system that allows data-driven & disciplined decisions to be made so that your company's return on investment, referrals & reviews increase each month?



