# **Custom Market Analysis Report**

- "Win" More Business & Inquiries Through The Web
- Blanket The First Page Of Google & Beyond
- Track Every Phone Call, Form Fill-Out, Wishlist, Order & More Back To Where A Web Searcher First Found You Online Before Reaching Out

Company: Bath Haus

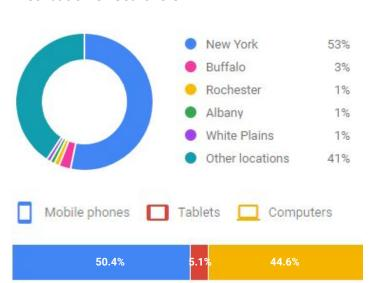
**URL:** <a href="https://bathhausgp.com/">https://bathhausgp.com/</a>

Date: Feb 20, 2021 Prepared by: Mady

Location: New York **Reach:** 31.6M



Distribution Of Searchers:



Prepared For:

ВАТН

HΛUS

GREENPOINT

This many searches happen each month for your keywords on the next page:

71,000

This is the total cost to show up in front of every single one of

\$13,000

The average bid price per click to show up above your competition is:

\$7.24

This is how many ideal people are available to visit your website from ads:

1,800



The Showroom Marketing team studies & analyzes hundreds of thousands of monthly targeted web search that begin with "bath or kitchen showroom near me," product categories such as "bathroom vanities", "farmhouse sinks" or "soaking tubs", & specific brands such as Toto, California Faucets, Waterstone, & more, across hundreds of showroom URLs spanning North America, which REALLY means that we know EXACTLY what motivates web browsers to turn into buyers & sales opportunities in any market in both the B2C or B2B channels of commerce.





### **Search Statistics**

Prepared For:



### **Product Category Keyword Searches:**

Keyword	↓ Impressions
Architects	29,819.30
Builders	12,568.76
Penthouse	7,947.11
Townhouses	3,652.02
Bath Remodeling	2,531.16
Studios	1,425.64
One Bedrooms	824.59
Interiors	430.15

### **Showroom Keyword Searches:**


Keyword	$\psi$ Impressions
Bathroom Store	3,261.70
Bathroom Showroom	2,828.22
Kitchen Showroom	2,057.06
Plumbing Showroom	1,350.63
Bath Showroom	1,092.06
Kitchen Showroom near Me	405.91
Bathroom Showroom near Me	283.15
Cabinet Showroom	262.12



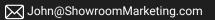
The Competitive Analysis below is just a sample report. Once you have live ads, Google will share exactly how many % of the time your competitors are taking your spot. We can combine this with companies you already know to show your ads when someone types in your competitors.

#### **Competitive Analysis:**

Display URL domain	↓ Impression share	Overlap rate	
You	56.45%	7.5	
modernbathroom.com	35.48%	41.90%	
kohlerexperiencecenterlax.com	33.06%	36.19%	
builderssurplus.net	29,30%	33.81%	
polarishomedesign.com	27.15%	32.86%	
flooranddecor.com	17.20%	20.00%	
homedepot.com	12.63%	15.71%	
homeadvisor.com	< 10%	7.14%	
thekitchenstore.net	< 10%	6.67%	
rebacksplumbing.com	< 10%	7.14%	
labathroomvanities.com	< 10%	5.24%	







# **Competitive Analysis**

Prepared For:



Ferguson ( <u>ferguson.com/</u> )	Estimated \$144,000 Google Ads budget						
Keyword	🗘 Volume		PC (B)	KD	Mobile Searches		
ferguson	12	7k	\$0.23	98	49.8%		
kohler	120k		\$0.97	98	27.4%		
tankless water heater	120k		\$2.74	97	68.5%		
toilet	95.	1k	\$1.09	98	56.1%		
delta faucets	81.	3k	\$1.88	72	33.2%		
Texas Lightsmith ( <u>texaslightsmith.com/</u> )	No Ads found, SEO keywords below						
Keyword	‡ Volume	🗘 Volume Rank (Change)		KD	CPC (B)		
fireplace screens  If https://www.texaslightsmith.com/fireplace-scree	31.6k	61	51	88	\$1.05		
german silver  * https://www.texaslightsmith.com/discover-nicke	7.7k	28	55个	84	\$0.58		
wagon wheel chandelier  Thttps://www.texaslightsmith.com/wagon_wheel/	5.5k	34	1↓	58	\$1.06		
repousse  'A https://www.texaslightsmith.com/repousse/	3.7k	54	17↓	75	\$0.44		
baws  [2* https://www.texaslightsmith.com/baws/	2.6k	45	1↓	84	\$0.32		
Anna Gratia Studia ( <u>annagratia.com/</u> )	No Ads found, SEO keywords below						
Keyword	🗘 Volume	Rank (C	change)	KD	CPC (B)		
anna furniture  ** https://www.annagratia.com/	250	73	NEW	88	\$0.95		
kidsline arcadia  **Distribution of the complete of the comple	8	80	12↑	57	-		
anna's furniture  ☑* https://www.annagratia.com/	-	56	NEW	91			





# **Competitive Analysis**

Prepared For:



Designer Drains ( <u>designerdrains.com/</u> )	Estimated \$1,130 Google Ads budget						
Keyword	Ç Volu	ıme CF	PC (B)	KD	Mobile Searches		
linear shower drain	9	3.4k	\$1.56	67	39.2%		
shower drain cover		3.4k	\$0.76	78	56%		
shower drains		1.7k	\$0.85	91	44.6%		
floor drain grates		1.3k	\$1.55	66	36.7%		
metal drain grates		1.2k	-5)	49	54.8%		
Marble Works Design Team Inc. ( <u>mymarble</u> v	works.com/)	No Ads fo	ound, SE	O keywo	ords below		
Keyword		Rank (0	Change)	KD	CPC (B)		
marble works  If https://www.mymarbleworks.com/	950	12	38↑	97	\$0.36		
marbleworks  * https://www.mymarbleworks.com/	930	41	20↓	96	\$0.24		
custom marble  '' https://www.mymarbleworks.com/	810	66	NEW	63	\$1.02		
design team  2* https://www.mymarbleworks.com/	510	39	NEW	98	\$0.60		
marble design  If https://www.mymarbleworks.com/	500	35	17↑	96	\$1.54		
General Plumbing Supply (generalplumbing	gsupply.net/)	oply.net/) No Ads found, SE			O keywords below		
Keyword		Rank (C	change)	KD	CPC (B)		
plumbing supply  ** https://generalplumbingsupply.net/bergenfield**	58.9k	45	3↓	98	\$2.60		
moen  Moen  https://generalplumbingsupply.net/moen	57.7k	38	7↓	97	\$0.51		
plumbing supply near me  The https://generalplumbingsupply.net/showroom-l	48.7k	24	12↓	97	\$3.02		
kohler toilets  A https://generalplumbingsupply.net/search?text=	32.9k	26	1↓	80	\$1.64		
kohler toilet  ** https://generalplumbingsupply.net/catalog/shop	26.4k	27	71	73	\$1.79		



### Earn More & Do Less...

Prepared For:



#### We've Worked With Hundreds Of Gold Standard Showrooms™ Since 2013

H20 Supply has experienced world-class results from their internet marketing initiatives in ways they have never seen before working with our company. H2O averages one call per day from Google Ads, uses FB and email marketing advertising to grow their footprint in the design community, and leverages email marketing to acquire accounts from top builders in the Dallas Fort Worth area that they have never been able to reach in the past.

Over the last six years, Monique's has been awarded three national Showroom of the Year awards. increased revenue 26% year over year, and has line-item ledger detailing exactly where each inquiry came from, which inquiries lead to quotes, and how many inquiries become customers.

"Blanketing the first page of Google and tracking the most important metrics is the top priority you have as a showroom today...this team knows exactly the best way to accomplish that, and beyond!"

After two years of back and forth, the ProSource Supply team finally made the best investment for their business. With the new homepage design to enhance the results of the primarily product-focused website (which is powered by SpecBooks™), and after our team course-corrected their Google Ads and added form and call tracking to their website, their five locations in the Carolinas are benefitting tremendously. Up and away, the ProSource Supply team is headed.



Owner H20 Supply



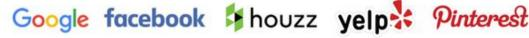
Michael Battista

President Monique's Bath Showroom



Director of Showroom Sales ProSource Supply

The ShowroomMarketing.Com Method™ Works Flawlessly With These Websites & Software Platforms





























### Take The Gold Standard Showroom™ Test To Start Turning Online Insights Into More Income



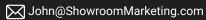
- Learn to see opportunities for your showroom that are there for the taking but hidden in the shadows
- Identify possibilities and opportunities you never realized
- Make being a Gold Standard Showroom<sup>™</sup> your new normal Ready To Expand Your Business Development, Results & Return On Investment?

Visit ShowroomMarketing.com To Learn More Or Call Us At (781) 780-2110









# **Sales Optimization Scorecard**

Make sure your business development "engine" is operating & reporting in a world-class way.



Do you know the top 3 brands that people are interested in on your website?



Do you know the top 3 product categories viewed on your website?



What do you believe is a "long time" for a visitor to be on your website?



Approx. how many phone calls per month do you believe you get from the internet?



Approx. what percentage of calls that come into your business do you believe are missed?



Have you ever tracked phone calls from your company's Google My Business page(s)?



Do you know which page on your website gets the most form fill outs?



Do you get a heat map report each month that shows you what parts of your website people like vs. not like?



Do your website visitors get "retargeted" to after leaving your site?



Compared to your top 3 competitors, is your company's performance on the web better, even or worse?



Do you know how many percent of the market you currently show up to versus your competitors?



Do you have a sales meeting at least once a week where your team shares their wins/challenges & are held accountable to filling in notes on a CRM software/sheet?

Most importantly...

Do you have a reporting system that allows data-driven & disciplined decisions to be made so that your company's return on investment, referrals & reviews increase each month?

# **Marketing Optimization Scorecard**

Make sure your website has all the elements that are considered "gold standard" in 2021.



Does your website display optimally on all screens? (Smartphones, tablets, laptops & desktops)



Do you show logos of industry associations that you are a part of to lend credibility to your company?



Do you have testimonials with faces to showcase your customer service & prove that what you're saying is true?



Do you have heatmapping software installed to reveal what causes visitors to stay on or leave your website?



Do you have an About Us page that shares your history or tells a story that people will emotionally connect with?



Do you show your phone number, hours and address(es) at the top of your site & make them sticky upon scrolling?



Do you have a live chat bot & a contact form that redirects to a thank you page after someone hits submit?



Do you have call/conversion tracking set up to know where every phone call, form fill-out, wishlist & order came from?



Do you have a Community Service page that showcases the charitable giving your company partakes in?



Do you have a homepage video to warm up your website experience & increase the chances of someone buying?



Do you have social media widgets that sync your latest posts & project photos from Houzz, Facebook, Instagram, etc?



Do you have a product catalog, wishlist feature, eCommerce functionality and/or a quote/proposal maker that all integrate with each other to automate your sales process?

Most importantly...

Do you have a reporting system that allows data-driven & disciplined decisions to be made so that your company's return on investment, referrals & reviews increase each month?



